# PTM 30 June 2009 Yearly Results Analyst Briefing 21 August 2009

Kerr Neilson

Platinum Asset Management

AFSL 221935



### **PTM Annual Results**

Total revenue - down 22% \$219mn

(FUM declines adverse for revenues)

Net profit after tax - down 22% \$126mn

Diluted EPS 21.62 cps

Full year dividend: 8 cps + 12 cps 20 cps

Leaves cash at \$112mn

Platinum
ASSET MANAGEMENT

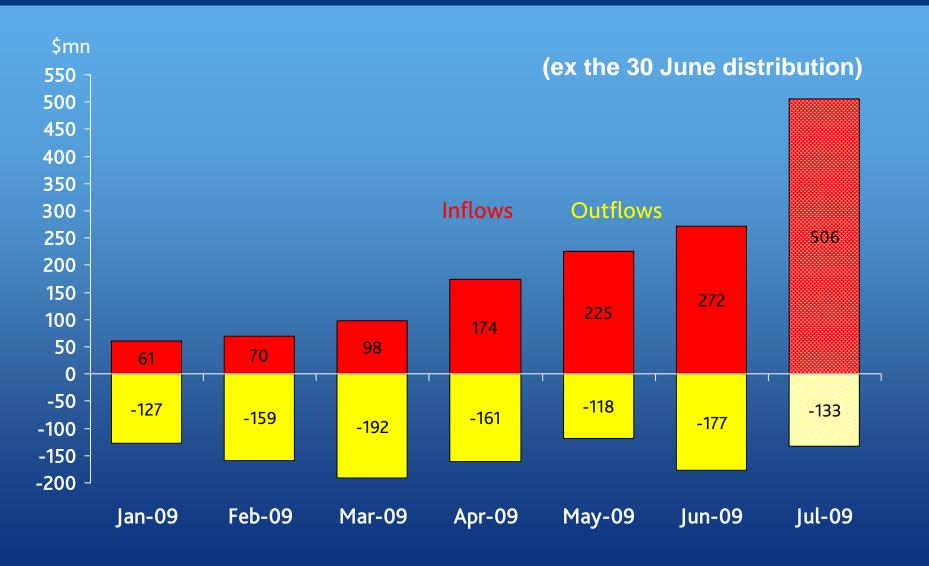
# Funds Under Management (\$mn, to 30 June 2009)

Funds	Opening	Flows	Distributions	Investment	Closing
	balance			Performance	balance
	(30.6.2008)				(30.6.2009)
Platinum Trust	10,894	(725)	(1,129)	1,619	10,659
Funds					
MLC-Platinum	1,740	(361)	_	143	1,522
Global Fund					
Management Fee	1,053	(30)	_	198	1,221
Mandates					
Performance	1,279	(928)	_	213	564
Share Fee					
Mandates					
Total	14,966	(2,044)	(1,129)	2,173	13,966

Source: Platinum



## Platinum Trust Funds – 2009 monthly inflows and outflows

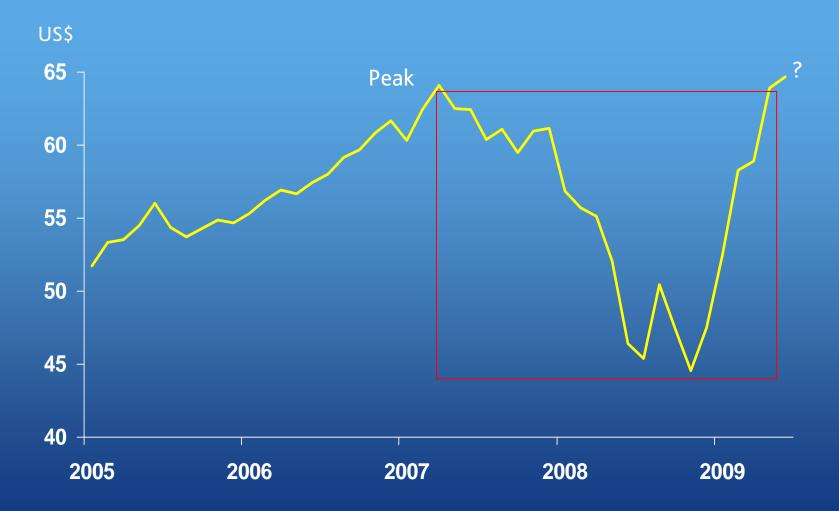






# **USD Platinum Fund Limited performance**

(unit price, since 31 December 2005)





# Peer comparison (compound pa, to 30 June 2009)

Platinum International Fund Composite Returns MSCI All Country World Net Return Index	<u>1 yr</u> 18.2 -17.8 -16.1	3 yrs 1.7 -10.9 -9.6	<u>5 yrs</u> 5.6 -2.8 -1.9
Advance Wholesale International Multi Blend	-21.6	-10.1 -12.8	-2.4
AMP International Share Fund  AXA Wholesale Global Equity Growth	-21.8 -33.1	-12.6 -18.1	-3.8 -7.4
AXA Wholesale Global Equity Value	-32.9	-17.9	-7. <del>4</del> -5.6
Barclays International	-20.1	-13.0	-4.0
BT International Fund	-13.8	-13.4	-4.8
DWS Global Equity Thematic	-17.6	-10.7	1.0
GMO Global Equity	-16.6	-11.5	-3.0
GSJBW International Fund	-16.4	-9.7	-3.0
GVI Global Industrial Share Fund	-26.6	-6.3	n/a
Hunter Hall Global Ethical	-20.8	-8.3	2.2
MFS Global Equity	-9.7	-7.4	-0.4
MLC Global Share Fund	-20.1	-11.9	-4.1
Perpetual Wholesale International	-10.5	-9.7	-2.5
PM Capital Absolute Wholesale Performance	-14.0	-16.7	-7.4
Suncorp Metway World Equities	-15.5	-9.5	-2.2
Vanguard International Index (Unhedged)	-16.6	-10.7	-3.1
Walter Scott Global Equity	-2.7	-5.1	n/a
Zurich Global Thematic Share	-7.7	-4.3	3.0

Source: Platinum, Fund Managers and Morningstar

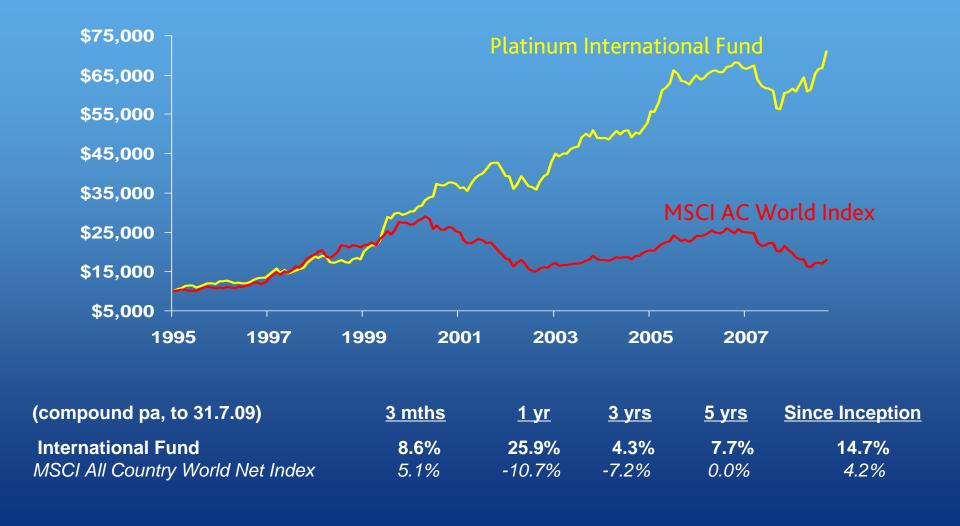


### **Initiatives/Outlook**

- Recovered close to high water mark
- Addressing the institutional market in Australia and abroad
  - foundations laid
- Absolute performance is attracting flows
- Divergence of valuations still highly beneficial for our style
- Investment team working well and finding good ideas
- China not the only game in town have rotated and see opportunities in further repositioning



### PIF performance (value of \$10,000 invested since inception to 31 July 2009)



Platinum ASSET MANAGEMENT

# **Introducing Platinum Asset Management**

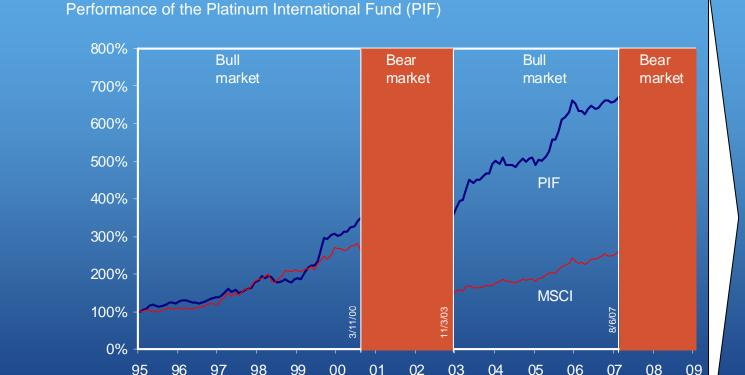
### **Our results**

PIF return (% p.a)

Outperformance

MSCI return (% p.a)

Net market exposure (%)



3

-24

27

59

25

21

~65-70

- PIF has returned 14% pa versus its benchmark of 4%
- PIF has outperformed in all types of markets and has offered protection in down markets
- 7 out of 8 of our funds are ahead of their benchmarks. These are the only unit trusts that we have ever launched (ie this is not survivorship bias).

Source: Platinum, MSCI Platinum

15

14

57

-1

-20

18

61

### Disclaimer

**Platinum Asset Management Limited** ABN 13 050 064 287 has prepared this presentation material. Platinum is a member of the Platinum Group of companies.

**Performance results** shown have been calculated using the relevant Fund's unit price and represent the combined income and capital return for the specified period. They are net of fees and costs (excluding the buy-sell spread and any investment performance fee payable), pre-tax, and assume the reinvestment of distributions. The investment returns are historical and no warranty can be given for future performance. Past performance is not a reliable indicator of future performance. Due to the volatility of underlying assets of the Funds and other risk factors associated with investing, returns can be negative (particularly in the short-term).

MSCI data has been sourced through MSCI Inc.

**Disclaimer:** The information provided in these presentation slides is not intended to provide advice. It does not take into account the investment objectives, financial situation and particular needs of any person, and should not be used as the basis for making investment, financial or other decisions. To the extent permitted by law, no liability is accepted for any loss or damage as a result of any reliance on this information. Platinum does not guarantee the repayment of capital, payment of income or the performance of the Funds.

