## MLC-Platinum Global Fund

#### QUARTERLY REPORT

#### PERFORMANCE (AS AT 30 JUNE 2006)

Fund Size: \$3.2bn	Last Quarter	Last 12 months	5 years (compound pa)	Since Inception (compound pa)
MLC Platinum Global Fund	-7.6%	24.8%	9.2%	14.8%
Morgan Stanley Capital International All Country World Net Index (A\$)	-4.8%	21.1%	-1.4%	8.0%

Source: MLC Investments Limited and Platinum

An enervating quarter for sure, with fear rearing its crumpled face and allowing imaginations to run riot over what was, could be or should be. The most punished markets in the sell-off were those that had ascended the swiftest, with the plodders exhibiting their practised nonchalance. Fortunately we had become concerned about the uninhibited enthusiasm for the higher risk emerging markets and had reduced holdings and introduced shorts against the Korean index. To our disappointment, the US Russell 2000 index sold off sedately and hence our shorting gave us somewhat less protection than we had hoped.

As you will be aware, we have been puzzled by the historically rare experience of the lesser quality and smaller companies being priced at large premiums to their historic ratings and being expensive against large, superior companies. We surmise that the end of the bull-run will be punctuated by small, illiquid companies significantly under-performing the large capitalisation stocks.

The Fund gained 25% for the year after a negative quarter of 7.6%. By way of reference, the MSCI rose by 21.1% over the last 12 months and fell by 4.8% in the last three months.

Areas of activity that are sensitive to growth remained investors' favourites, namely, materials, energy, and industrials. Out-of-favour segments were health care, information technology and telecoms. Not surprisingly, it is in these areas that we are now finding the more interesting prospects.

**MSCI\* World Index Industry Performance (Aud)** 

Sector	Quarter	1 Year
Materials	-3%	45%
Energy	-1%	31%
Industrials	-5%	27%
Financials	-5%	26%
Utilities	1%	21%
Consumer Staples	-1%	17%
Consumer Discretionary	-6%	15%
Telecommunications	-3%	11%
Information Technology	-12%	11%
Health Care	-5%	10%

<sup>\*</sup> Morgan Stanley Capital International All Country

## MLC-Platinu

#### **CURRENCY**

The quarter was characterised by US\$ weakness but also accompanied by a sell-off of several emerging market currencies as questions of growth and risk became prevalent. Given the degree of indebtedness of the US, it is interesting that the US\$ did not exhibit more strength as these concerns grew and as money was channelled home. Our position was left unchanged, with very little exposure to the US\$.

#### **SHORTING**

As alluded to earlier, we were disappointed at the persistent commitment of investors to the smaller stocks in Wall Street. From top to bottom these declined by about 14% where, for example, the S&P 500 index fell by 8%. The only positive observation we can make on a 12 month view regarding short selling, is that at least our instincts (and work) have been right in identifying the weakest market. Compared to other developed markets, the US has risen the least, generally by one quarter to one half of the rises seen in say the UK, Europe or Japan.

CHANGES TO THE PORTFOLIO
Disposition of Assets (net invested position)

Region	Jun 2006	Mar 2006
Western Europe	28.1%	27.9%
Japan	27.4%	25.5%
North America*	18.5%	16.7%
Other (emerging markets eg. Korea)*	8.6%	10.4%
Australia*	-1.5%	-1.2%
Cash	18.9%	20.7%

Source: MLC Investments Limited

Early in the quarter we sold down/out of some long held positions such as Novozymes, Douglas and Metso in Europe; Engineers India and ITC in India; and Lotte Confectionery and Kangwon Land in Korea. In Japan we exited the last of Canon, Nintendo and Dai Nippon Printing, and reduced the housing holdings Sekisui, Daiwa House and JS Group.

As the sell-off steepened we were able to re-establish holdings in economically sensitive companies like JGC (hydrocarbon and petrochemical plant builder), Yokogawa Electric (automation controls and IC testing equipment) as well as adding to NEC, Hitachi and Mitsubishi Heavy Industries. These stocks were down by 20% or more as were Alcatel and Ericsson in Europe to which we also added. Given the prospect of the return of pricing power now that the Japanese economy is growing consistently, we have introduced food manufacturers such as Yamazaki Bakery, McDonald's and Ajinomoto whom we believe will produce earning surprises after years of disappointment.

The two significant new additions in North America are Bombardier and El Paso Corp The former is an interesting amalgam of transportation businesses which has been built by the entrepreneurial founding family from its origin in snowmobiles. Following a path of clever acquisitions, Bombardier has built world leading positions in rail, and regional and business aircraft. There have unfortunately been missteps which resulted in a precarious balance sheet and a fall from grace as the once-loved Canadian national champion. Our observation is that the company has rectified its finances and is now being too narrowly classified as a regional Jet manufacturer just as the rail business is about to benefit from both its internal restructuring and renewed investment in rail transport (because of energy costs, pollution and congestion).

El Paso (energy transmission and production) is a similar fallen favourite, having been too close to its Houston neighbour, Enron. The value of its pipeline business is undiminished and now that they have addressed their gas field development strategy, the company is well positioned for continuing tight energy markets.

<sup>\*</sup> At 30 June 2006, the Fund has a short position in the US against the Russell 2000 Index of 6.6%; in Korea against the Kospi of 3.3%; and in Australia against the SPI 200 Index of 1.5%.

# m Global Fund Quarterly Repo

#### Breakdown Of Platinum's Long Investments By Industry

Categories	Examples of Stocks	Jun 2006	Mar 2006
Cyclicals/Manufacturing	Toyota Industries, Schindler, Siemens, International Paper	30%	30%
Financials	Credit Agricole, Sumitomo Mitsui Insurance, Samsung Fire & Marine	15%	14%
Retail/Services/Logistics	Hornbach, Carrefour	9%	8%
Technology/Hardware	Infineon Tech, Samsung, Sun Microsystems	8%	10%
Consumer Brands	Henkel, Beiersdorf, Pernod Ricard	7%	7%
Software/Media	Liberty Media, News Corp	7%	6%
Telecoms	Alcatel, SK Telecom, Ericsson	7%	6%
Gold and Other Resources	Shell, Barrick Gold, Newmont Mining	7%	5%
Medical	Pfizer, Merck & Co	3%	4%

Source: Platinum

#### **COMMENTARY**

The complacency we alluded to last quarter received a jolt in May as market participants paid greater attention to the rising cost of money and to the actions of the Bank of Japan in rapidly reducing the availability of reserves to that country's banking system. Some may interpret this as merely a passing stock market stumble and take comfort from the many positive features of the current economic landscape.

These features include the broader base of world economic growth; the widespread acceptance of the capitalist model; record levels of corporate profits world-wide; valuations that are compatible with prevailing circumstances and specific investment opportunities that seem to offer growth over the horizon.

We accept these confirmatory observations but do believe the easy drift of the current is now giving way to more turbulence. As usual we prefer to take the less agreeable path and seek out the origin of this contentment.

While all eyes appear to be on the Federal Reserve Board, it is evident that the actions of the Bank of Japan and the European Central Bank are quite as important. The trend of interest rates is unequivocally upward and the rampant escalation of the value of real assets seems to us to be in the process of arrest. Since the 1990s the world has experienced almost

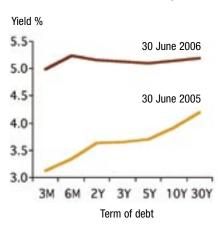
consecutive (sequential) episodes of monetary infusion that were designed to cope with the earlier problems (eg. the Japanese asset bubble, the excessive foreign debt owed by Asian countries in the late '90s, the unravelling of the tech boom in 2000 etc). Unlike in earlier times, this force-feeding of money did not result in general inflation initially, partly because of the melting demand in Asia and the former Soviet Union (exacerbated by massive "de-stocking"). This was then followed by the extraordinary supply shock of cheap and plentiful manufactured goods from the likes of China (which for a while looked like a deflationary pulse). These counter forces have now gone. In its place we are seeing the "unmasked" demand for raw materials as former laggards, India, Brazil and Russia et al, helped by foreign investment, experience greater material prosperity as indeed does the rest of the world.

The expression of these injections (of cheap money) was evident in boisterous property markets as well as the hitherto falling risk rating attached to emerging markets. As property has lost its allure, the chase has headed after private equity funds and cunningly sculptured financial structures. These developments fit snugly into the dichotomous world which sees one group consuming excessively and another saving. In general, the savers are willing to hold sovereignlike debt while the consumers rejoice in spicier

## ort (Continued)

opportunities. Specifically this can be observed in the massive build-up of derivative activity and the intercession of investment banks to cater to both sides of this SEE-SAW: so-named because one side cannot be satisfied without the other facing elevated risk.

#### **US Yield Curve – cost of money over time**

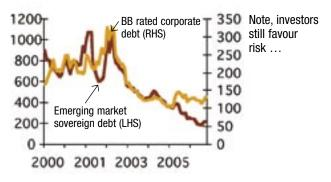


Note that the difference of the cost of short-term debt and longer dated debt has narrowed (flattened) considerably...

The concept here is that one should receive higher interest for 'locking away' money for a longer term. The 2005 yield curve was a traditional shape.

Source: Bloomberg and JP Morgan

### Level of rates in excess of US treasury bond yields required by investors



Source: Bloomberg and CSFB

Splicing and dicing is the name of the game. Against seemingly secure income streams that State entities happen to be privatising<sup>1</sup>, investment banks have been able to create listed vehicles that cater to all spectrums of the debt market as well as the risk-driven private equity investor. Through the debt markets, they can create a cascade of credit and duration risk<sup>2</sup>, that can ensure the solvency of the entity but not without compromising the income security of the equity holders. These entities (REITS, listed

infrastructure funds etc) have still to be stresstested because to date they have seen nothing but stable economic conditions and declining interest rates. The reverse can indeed coincide!

This may not trouble you much but consider the balance sheets of six of the top eight investment banks<sup>3</sup>. These show balance sheet footings of some \$US3.7 trillion, of which over half are long exotic and short plain vanilla debt. Guessing at the investment banking component for Citigroup and JP Morgan, the top eight may have banking assets approaching \$US5 trillion. By way of context this compares with the non-financial debt in the US of \$US26 trillion - perhaps 40% of the world total. And recall, in their pure form these are banks without natural deposits and hence are highly vulnerable to the vicissitudes of the price and availability of money (credit). Moreover, in terms of their investment banking attributed equity bases, this presents gearing of over 30 times – not a large margin for error!

Some may dismiss all this as financial evolution and innovation. However, it is the wide-spread nature of this opportunistic activity which should ring alarm bells. Private equity funds have grown exponentially and together with hedge funds may now control assets in excess of \$US1.8 trillion. Originally developed to provide finance to risky start-ups and to facilitate management buy-outs, private equity has taken on a world of its own and it is now common for some to off-load investments to yet other private equity funds instead of listing them in open markets: even hedge funds are said to

- 1 This again coincides with the current fashion of "consume today, save whenever?" and passing the burden onto future generations rather than taking the politically adverse decision of raising taxes.
- 2 Luxembourg is much favoured in these opaque structures as it is renowned for facilitating really exotic splicing and dicing whereas the US favours the debtor. The amount of intellectual effort expended on what is the financial equivalent of recombinant engineering is breathtaking but ultimately the risk can only be shifted, not expunged.
- 3 Goldman Sachs, Morgan Stanley, Lehman, Merrills, Bear Stearns,

be buying into private equity funds! In other instances natural buyers of long duration assets such as pension funds are at times being outbid by investment bank-led structured entities whose only apparent distinction is their affinity for higher debt leverage (and other people's money - OPM) to the extent that interest payments have been known to be twice that of the operation's gross takings. These activities, together with the frenzied levels of corporate merger and acquisitions (please see graph below), trumpet a highly mature bull market. If you believe that these are usual financial gambits, we assure you, we are unlikely to sate your cravings for risk!

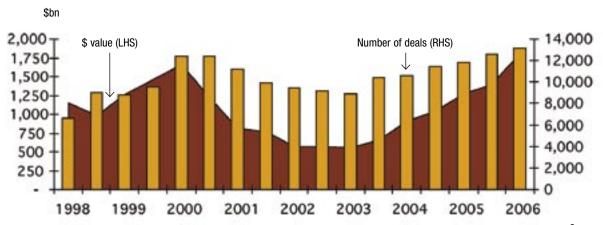
Should American growth falter, as seems likely from rising cost of funds and the impending resetting of rates on adjustable rate mortgages<sup>4</sup>, we believe that global growth can still be satisfactory. Importantly in Asia, the consumer's use of debt is far from alarming. While India has benefited from a consumer credit driven expansion, that process is yet to begin in China

and may take up the running as investment perhaps plays a lesser role. The sophisticated exporters of the region; Japan, Korea and Taiwan all look set for further growth even in the face of the deteriorating trend of export prices. Strangely, these have been dropping even in the face of relatively strong volume off-take. This augurs poorly for the exporters' profitability but their domestic economies look healthy.

More generally, we continue to be encouraged by the attractive valuation of quality companies versus their lesser rivals. While this progressive de-rating of quality may portend the general reversion of profits to the mean, it nevertheless offers interesting opportunities on an individual stock basis. Some of our themes such as agriculture and paper may be early in their gestation but we believe they will prove highly prospective. The risk lies in the timing.

#### **Global Merger and Acquisition Volumes**

... plenty of excitement



Source: Bloomberg

4 According to the Mortgage Bankers Association of America, ARMS now represent 25% of the more than \$US8.5 trillion in outstanding loans.

#### CONCLUSION

In a general sense the risks in markets weigh slightly heavier on us than the opportunities. The recent sell-off reflects the rising cost of capital and the reappraisal of risk. We believe this is a change of trend. However, at this stage it is too early to say that inflation will rise to levels that damage the valuation of equities. Hence, at present we are unclear whether the deflationary burden of excessive debt (by way of higher interest rates impinging on consumption in the Anglo-Saxon countries) will outweigh the upward pressure on prices caused by tight supply and continuing strong growth elsewhere. Either way, in the next few months recorded inflation should reveal the pent-up cost increases of raw materials.

The portfolio is well diversified and we are finding new prospects that will grow under most circumstances and yet are attractively priced. Our subliminal fear is a further general de-rating of risk assets.

Kerr Neilson Managing Director

If you have any questions about your investment in the MLC – Platinum Global Fund, please contact the MasterKey Service Centre on

132 652

from anywhere in Australia or

0061 2 9466 7180

from overseas

Platinum Asset Management is the leading Australian based international fund manager.

To view an animated version of Platinum's investment process,

please visit our website at www.platinum.com.au

This document has been prepared by MLC Investments Limited (ABN 30 002 641 661), with fund and market commentary written by Platinum Asset Management Limited (ABN 25 063 565 006) and is current as at 30 June 2006. It is provided as an information service without assuming a duty of care. Accordingly, reliance should not be placed by anyone on this document as the basis for making any investment, financial or other decision. MLC Investments Limited is the issuer of both the MLC-Platinum Global Fund and the MLC MasterKey Unit Trust. The offer of interests in the MLC-Platinum Global Fund and the MLC MasterKey Unit Trust are contained in the MLC-Platinum Global Fund Product Disclosure Statement (PDS) and the MLC MasterKey Unit Trust PDS. Copies of these are available upon request by phoning the MasterKey Service Centre on 132 652 or on our website at mlc.com.au. Persons wishing to acquire units should obtain a PDS and consider that document before making any decision about whether to acquire or continue to hold the product. Persons wishing to acquire interests must complete the application form from the current PDS. An investment in the MLC-Platinum Global Fund or MLC MasterKey Unit Trust does not represent a deposit with or a liability of MLC Investments Limited, National Australia Bank Limited (ABN 12 004 044 937) or other member company of the National Group of companies and is subject to investment risk including possible delays in repayment and loss of income and capital invested. None of the National Australia Bank Limited, MLC Investments Limited, or any other member company in the National Group of companies or Platinum Asset Management, guarantee the repayment of capital, payment of income or the performance of the MLC-Platinum Global Fund or MLC MasterKey Unit Trust.